

FOR (OFFICI.	al USE
-------	---------	--------

			l
		1	l
			l
			l
			l
		1	l
			l
			l
		1	l

National Qualifications 2022

Mark

X857/75/01

Physics
Section 1 — Answer grid
and Section 2

FRIDAY, 13 MAY 1:00 PM – 3:30 PM



Fill in	these	boxes	and	read	what	İS	printed below.	

Full name of ce	ntre			Tow	n						
Forename(s)		Sur	name					Nur	nber	of sea	at
Date of birt	th										
Day	Month	Year	Scottish	candida	ate nu	ımbe	r				

Total marks — 135

SECTION 1 — 25 marks

Attempt ALL questions.

Instructions for completion of Section 1 are given on page 02.

SECTION 2 — 110 marks

Attempt ALL questions.

Reference may be made to the Data sheet on page~02 of the question paper X857/75/02 and to the Relationships sheet X857/75/11.

Write your answers clearly in the spaces provided in this booklet. Additional space for answers and rough work is provided at the end of this booklet. If you use this space you must clearly identify the question number you are attempting. Any rough work must be written in this booklet. Score through your rough work when you have written your final copy.

Use blue or black ink.

Before leaving the examination room you must give this booklet to the Invigilator; if you do not, you may lose all the marks for this paper.





Downloaded free from https://sqa.my/

The questions for Section 1 are contained in the question paper X857/75/02.

Read these and record your answers on the answer grid on page 03 opposite.

Use blue or black ink. Do NOT use gel pens or pencil.

- 1. The answer to each question is **either** A, B, C, D or E. Decide what your answer is, then fill in the appropriate bubble (see sample question below).
- 2. There is **only one correct** answer to each question.
- 3. Any rough work must be written in the additional space for answers and rough work at the end of this booklet.

Sample question

The energy unit measured by the electricity meter in your home is the:

- A ampere
- B kilowatt-hour
- C watt
- D coulomb
- E volt.

The correct answer is **B** — kilowatt-hour. The answer **B** bubble has been clearly filled in (see below).

Α	В	С	D	Ε
0		0	0	0

Changing an answer

If you decide to change your answer, cancel your first answer by putting a cross through it (see below) and fill in the answer you want. The answer below has been changed to **D**.

Α	В	С	D	Ε
0		0		0

If you then decide to change back to an answer you have already scored out, put a tick (\checkmark) to the right of the answer you want, as shown below:





	A	В	С	D	Ε
1	0	0	0	0	0
2	0	0	0	0	0
3	0	0	0	0	0
4	0	0	0	0	0
5	0	0	0	0	0
6	\circ	\circ	\circ	\circ	\circ
7	0	0	0	0	0
8	\circ	0	0	0	\circ
9	0	0	0	0	0
10	0	0	0	0	0
11	0	0	0	0	0
12	0	0	0	0	0
13	0	0	0	0	0
14	0	0	0	0	0
15	0	0	0	0	0
16	0	0	0	0	0
17	0	0	0	0	0
18	0	0	0	0	0
19	0	0	0	0	0
20	0	0	0	0	0
21	0	0	0	0	0
22	0	0	0	0	0
23	0	0	0	0	0
24	0	0	0	0	0
25	0	0	0	0	0



page 03

[BLANK PAGE]

DO NOT WRITE ON THIS PAGE

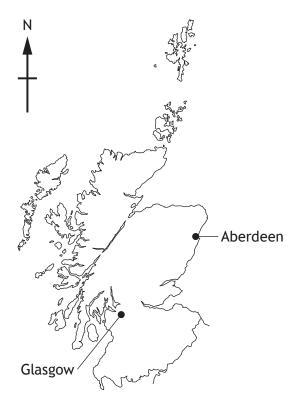
page 04

[Turn over for SECTION 2

DO NOT WRITE ON THIS PAGE

page 05

An aeroplane flies from Aberdeen to Glasgow.



The aeroplane flies 140 km due south (180) from Aberdeen, then 130 km due west (270) to Glasgow.

- (a) By scale diagram, or otherwise:
 - (i) determine the magnitude of the displacement from Aberdeen to Glasgow 2 Space for working and answer

1		(a)	(contir	nued)
-	•	(~)	(00	,

(ii) determine the direction of the displacement from Aberdeen to Glasgow. Space for working and answer

- (b) On the return journey, the aeroplane flies directly from Glasgow to Aberdeen. The journey takes 0.50 hours.
 - (i) Calculate the average speed of the aeroplane for this journey. Space for working and answer

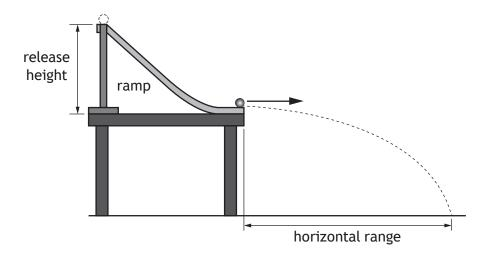
3

(ii) Determine the average velocity of the aeroplane from Glasgow to Aberdeen.

2

Space for working and answer

2. A student is investigating factors that affect the horizontal range of a marble, using the apparatus shown.




(a) The student releases a marble from different heights on the ramp and measures the horizontal range.

The student's results are shown in the table.

Release height (m)	Horizontal range (m)
0.10	0.39
0.14	0.44
0.18	0.51
0.26	0.64
0.30	0.70

(i) Using the graph paper on page 09, draw a graph of these results. (Additional graph paper, if required, can be found on page 46.)

(i) (continued) 2. (a)



(ii) Use your graph to predict the horizontal range of a marble released from a height of 0.22 m.



2. (a) (continued)

(iii) In order to measure the horizontal range, the student watched to see where the marble hit the ground.

Suggest an improvement to the experiment to determine more accurately where the marble hit the ground.

1

(b) (i) Suggest another variable that could be investigated, which may affect the horizontal range of a marble.

1

(ii) Describe experimental work that could be carried out to investigate how the variable you suggested in (b) (i) affects the horizontal range of a marble.

[Turn over for next question

DO NOT WRITE ON THIS PAGE

page 11



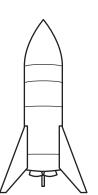
- (a) The mass of the spaceship including fuel and crew is 1.3×10^6 kg. The rocket engines on the spaceship produce a constant upward thrust of $1.2 \times 10^7 \text{ N}.$
 - (i) Calculate the weight of the spaceship on Mars. Space for working and answer

3

(ii) On the diagram below, show all the forces acting vertically on the spaceship just after it leaves the surface.

You must name these forces and show their directions.

2



(An additional diagram, if required, can be found on page 47.)



page 12

MARKS	DO NOT
MARKS	WRITE IN
	THIS
	MARGIN

3. (a) (continued)

(iii) Determine the acceleration of the spaceship at launch.

Space for working and answer

4

(b) State what happens to the acceleration of the spaceship as its altitude increases.

Justify your answer.

2

[Turn over



page 13

4. Space exploration is often in the news, yet we have only explored about 5% of the oceans on Earth.



Using your knowledge of physics, comment on the similarities and/or differences between space exploration and underwater exploration.

4. (continued)

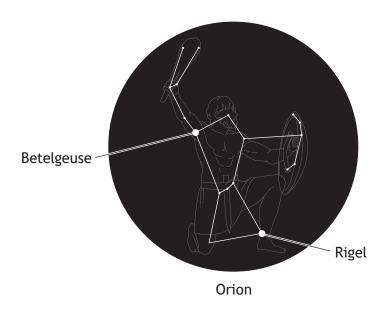
DO NOT WRITE IN THIS MARGIN

page 15

5. Read the passage and answer the questions that follow.

Making plans for Rigel

Betelgeuse might be regularly mentioned in the news but there are other supergiants in the night sky. One of these is Rigel, a blue supergiant star that makes up the 'left foot' of the constellation of Orion. It is approximately 8 million years old and is one of the brightest stars in our night sky.



Blue supergiants, such as Rigel, are short-lived and are destined to explode as a supernova. Even though Rigel is 860 light-years from Earth, the supernova will be clear to see. Astronomers believe that it will be as bright as a half-moon and will be visible in the sky during the day. However, the light show will only last a few months before it fades.

When it explodes, Rigel will throw debris into space at approximately 5% of the speed of light. Intense waves of radiation, including X-rays and gamma rays, will be radiated into space. The core of the star will collapse into an extremely dense ball of nuclear matter called a neutron star.

It is not possible to predict exactly when Rigel will explode and there is the possibility that it has already happened, it just hasn't been detected yet! The best estimate scientists have is that it will take place within the next million years, or so.



(a) (i) Calculate the distance, in metres, from Rigel to Earth. Space for working and answer

(ii) Determine the approximate speed of the debris that will be ejected from the star during the supernova explosion.

1

Space for working and answer

(iii) Calculate the time it would take for this debris to reach Earth. Space for working and answer

3

(b) Explain why the supernova explosion may already have happened but has not yet been detected.

(continued)

(c) Astronomers can identify elements present in stars by studying the spectrum of the light they produce.

A spectrum from a star is shown.



(i) State the type of spectrum shown.

1

(ii) Explain how the spectrum can be used to identify the elements present in the star.

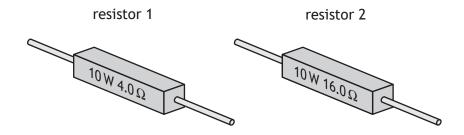
[Turn over for next question

DO NOT WRITE ON THIS PAGE

page 19

A ceramic power resistor is a common type of resistor, used in circuits to dissipate large amounts of energy as heat. They are labelled with a power rating and resistance value.

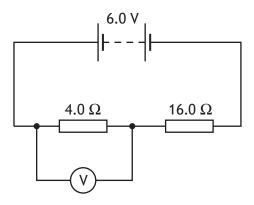
Two examples are shown.



(a) State which of the two resistors will allow the greater current to pass. You must justify your answer.

2

(b) The resistors are connected in the circuit shown.



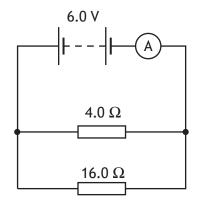
Calculate the reading on the voltmeter.

Space for working and answer



(continued)

(c) The two resistors are now connected in another circuit as shown.



(i) Calculate the total resistance of the circuit. Space for working and answer


3

(ii) Another ceramic power resistor is now connected in parallel with the two resistors in the circuit.

State the effect this change has on the reading on the ammeter.

Justify your answer.

7. A dehumidifier is an appliance that extracts water from the air around it.



One particular dehumidifier operates at 230 V a.c. and has a power rating of 0.35 kW.

- (a) State the fuse rating that should be used for this dehumidifier.

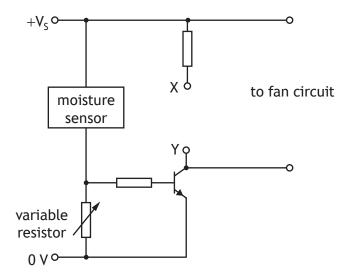
(b) Calculate the resistance of the dehumidifier. Space for working and answer

3

7. (continued)

(c) The dehumidifier switches on automatically when the moisture in the air increases above a certain level. This causes an LED to light and a fan to turn on.

Part of the circuit diagram for the circuit is shown.



(i) Complete the circuit diagram to show the LED connected correctly between X and Y.

1

(An additional diagram, if required, can be found on page 48.)

(ii) The voltage across the moisture sensor decreases as the moisture in the air increases.

Explain how the circuit operates to turn on the LED when the moisture in the air increases above a certain level.

2

(iii) Explain the purpose of the variable resistor in this circuit.



page 23

8. An electric iron operates at 230 V a.c. The power rating of the iron is 1750 W.



(a) Calculate the current in the iron when it is operating. Space for working and answer

4

1

8. (continued)

(b) When the iron is switched on, it takes 72.0 s for the soleplate to reach the correct temperature.

During this time, 126 000 J of energy is transferred to the soleplate.

(i) The soleplate is made from aluminium.

The mass of the soleplate is 0.650 kg.

The initial temperature of the soleplate is 22 °C.

Determine the maximum temperature reached by the soleplate.

Space for working and answer

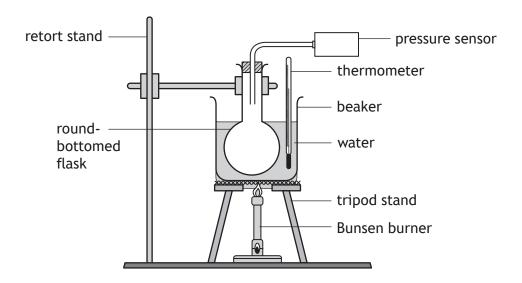
(ii) Explain why the maximum temperature reached by the soleplate will be less than that calculated in (b) (i).

[Turn over



9. A group of students are investigating how the pressure of a fixed mass of gas varies with its temperature. This is known as Gay-Lussac's Law.

The students set up an experiment as shown.



The round-bottomed flask contains a fixed mass of gas.

The Bunsen burner is used to heat the apparatus as shown. Readings of temperature and pressure are taken every 10 °C.

During the experiment the volume of the gas in the round-bottomed flask remains constant.

The students' results are shown.

Temperature (°C)	Temperature (K)	Pressure (kPa)
50	323	121
60	333	124
70	343	128
80	353	132

9. (continued)

(a) Use **all** the appropriate data to establish the relationship between the pressure and the temperature of the gas.

3

Space for working and answer

(b) Predict the pressure of the gas at a temperature of 100 °C.

1

(c) Suggest one way the students could improve the experiment.

1

[Turn over



3

9. (continued)

(d) The tyre pressure in racing cars is carefully monitored throughout a race.

As the cars drive around the racing circuit, the temperature of the gas inside the tyres increases.

Explain, using the kinetic model, how this affects the pressure of the gas inside the tyres.

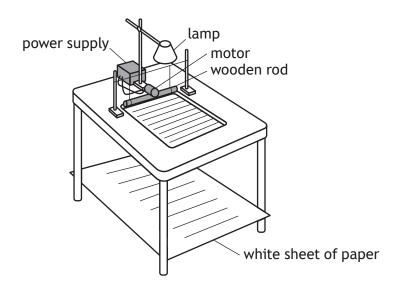


[Turn over for next question

DO NOT WRITE ON THIS PAGE

page 29

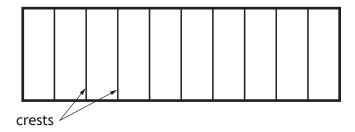
10. A student sets up a ripple tank. A ripple tank is a shallow tank of water used to demonstrate wave properties.



The wooden rod moves in and out of the water to generate water waves.

The pattern of the water waves is projected onto a white sheet of paper below the tank.

The wave pattern appears on the paper as a series of bright and dark lines. The dark lines correspond to the wave crests.



- (a) The student determines that there are six complete waves in 0.12 m.
 - (i) Determine the wavelength of the waves. Space for working and answer

10. (a) (continued)

MARKS DO NOT WRITE IN THIS MARGIN

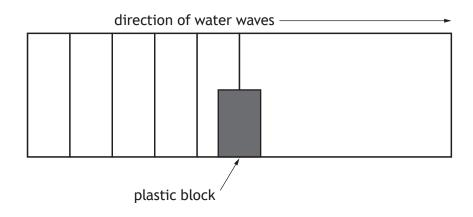
(ii) The six complete waves are produced in a time of 0.40 s. Show that the frequency of the waves is 15 Hz. Space for working and answer

2

(iii) Calculate the speed of the waves. Space for working and answer

3

(b) The student now places a plastic block in the ripple tank.



Complete the diagram to show the pattern of the water waves beyond the plastic block.

(An additional diagram, if required, can be found on page 48.)

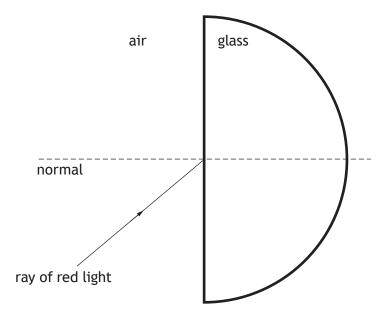
- A laser produces a narrow beam of concentrated light of one particular wavelength.
 - (a) A ray of red light from a laser is directed into a semi-circular glass block.
 - (i) When the ray of red light enters the block its speed changes. State the name given to this effect.

1

(ii) Complete the diagram to show the path of the ray of red light through and out of the semi-circular glass block.

1

(An additional diagram, if required, can be found on page 49.)



(iii) State how the wavelength of the red light in the glass compares to the wavelength of the red light in air.

11. (continued)

(b) The table gives information about the wavelength and output power of various lasers.

Type of laser	Wavelength (nm)	Output power (W)
Argon	514	20
CO ₂	10 600	25
Diode	980	10
Nd:YAG	1064	3.0

Light from a ${\rm CO_2}$ laser is used in dental treatment.



During the dental treatment the ${\rm CO_2}$ laser emits short pulses of light.

The average energy per pulse of light is 42.5 mJ.

Calculate the average time for each pulse.

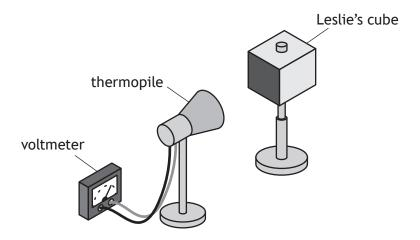
Space for working and answer

12. A student uses a Leslie's cube and thermopile to investigate the amount of infrared radiation emitted by different surfaces of the cube.

A Leslie's cube is a hollow metal cube. Four sides of the cube have different finishes: matt white, matt black, shiny silver, and shiny black.

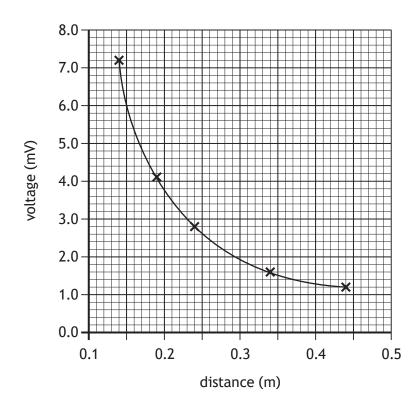
Darker surfaces emit more infrared radiation than lighter surfaces. Matt surfaces emit more infrared radiation than shiny surfaces.

A thermopile is a device that produces a voltage proportional to the amount of infrared radiation detected.



The student fills the cube with hot water and measures the amount of infrared radiation at different distances from the cube, using the thermopile.

(a) The student produces a graph of their results for the matt black side.





12. (a) (continued)

(i) State a conclusion that can be made about how the distance from a Leslie's cube affects the amount of infrared radiation detected by the thermopile.

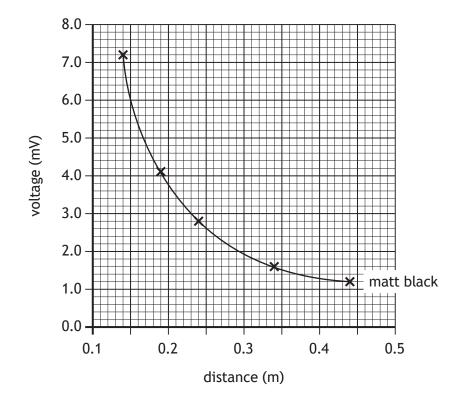
1

(ii) The experiment is repeated using the shiny silver side.

On the graph below, draw a line to show how the voltage produced by the thermopile varies with distance for the shiny silver side.

2

(An additional graph, if required, can be found on page 49.)



[Turn over




page 35

3

12. (continued)

(b) A solar shower consists of a heavy-duty plastic bag, with a matt black surface and a shiny silver surface, connected to a hose and shower head. The bag uses infrared radiation from the Sun to heat water for a shower, when camping.



Using your knowledge of physics, comment on how the solar shower works.

12. (b) (continued)

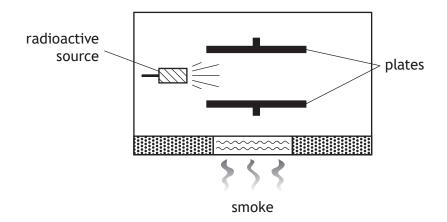
DO NOT WRITE IN THIS MARGIN

page 37

13. Smoke detectors are designed to automatically detect smoke and give a warning. It is recommended that smoke detectors are replaced every ten years.



Inside the smoke detector a radioactive source causes ionisation of the air between two electrically charged plates. When smoke enters the detector, the ionisation of the air is reduced.



In most smoke detectors the radioactive source used is americium-241, which emits alpha particles.

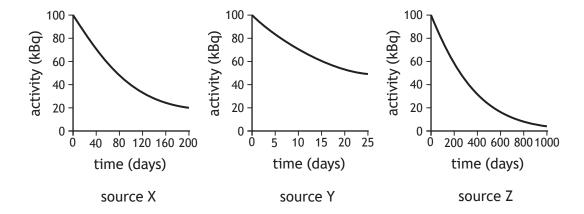
(a) Give two reasons why an alpha radiation source is used rather than a beta or gamma source.

2



13. (continued)

(b) The graphs show how the activity of three different alpha sources X, Y, and Z change with time.



(i) State which of these three sources has the longest half-life.

1

(ii) Explain why these sources would **not** be suitable for use in a smoke detector.

2

[Turn over

4

13. (continued)

(c) Manufacturers must meet health and safety standards for their radiation workers.

During an 8-hour shift, a radiation worker receives an absorbed dose of 4.5 μGy every hour from alpha radiation.

Determine the equivalent dose received by the worker in the 8-hour shift.

Space for working and answer



page 40

[Turn over for next question

DO NOT WRITE ON THIS PAGE

page 41

14. Nuclear fission is used in nuclear reactors to generate electricity. Nuclear fusion happens naturally in stars such as the Sun.

MARKS DO NOT WRITE IN THIS MARGIN

(a) State what is meant by the term nuclear fission.

1

(b) Electricity generated from nuclear fission reactions is used to power the engines of an icebreaker ship.



(i) The power output of the nuclear reactor in the icebreaker ship is 150 MW.

Each nuclear fission reaction releases $2.9 \times 10^{-11} \, \text{J}$ of energy.

Determine the minimum number of fission reactions that occur in the reactor each hour.

Space for working and answer

4




1

14. (b) (continued)


(ii) For many years, scientists have been attempting to develop nuclear fusion reactors. Current fusion reactors can only sustain reactions for a limited period of time.

Describe one difficulty in sustaining nuclear fusion reactions in a reactor.

[END OF QUESTION PAPER]










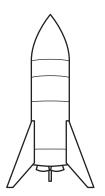
ADDITIONAL SPACE FOR ANSWERS AND ROUGH WORK

Additional graph paper for use with question 2 (a) (i)



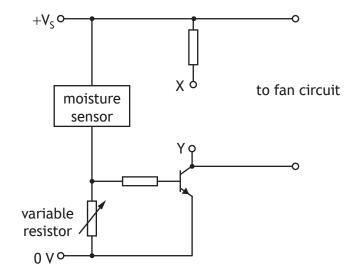
ADDITIONAL SPACE FOR ANSWERS AND ROUGH WORK

Additional diagram for use with question 3 (a) (ii)

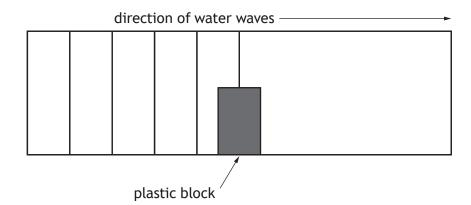


ADDITIONAL SPACE FOR ANSWERS AND ROUGH WORK

Additional diagram for use with question 7(c)(i)

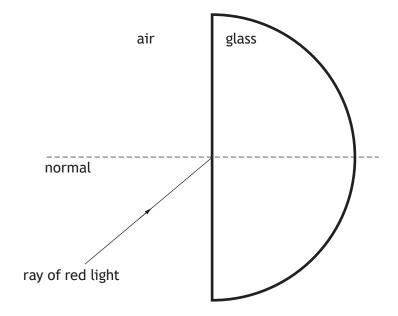


Additional diagram for use with question 10(b)

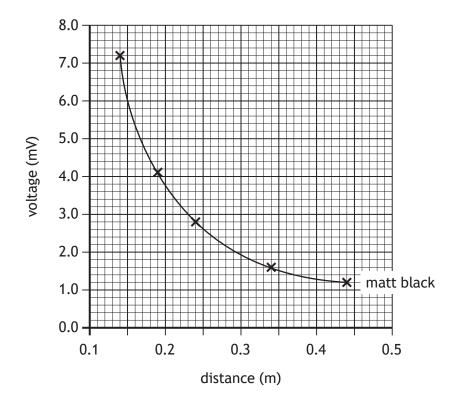


ADDITIONAL SPACE FOR ANSWERS AND ROUGH WORK

Additional diagram for use with question 11 (a) (ii)



Additional graph for use with question 12 (a) (ii)





page 49

ADDITIONAL SPACE FOR ANSWERS AND ROUGH WORK



page 50

ADDITIONAL SPACE FOR ANSWERS AND ROUGH WORK



page 51

[BLANK PAGE]

DO NOT WRITE ON THIS PAGE

Acknowledgement of copyright

Question 3 R-Type/shutterstock.com

Question 4 S.Bachstroem/shutterstock.com

Question 5 ployy/shutterstock.com

Question 8 Maxx-Studio/shutterstock.com
Question 11 (b) laremenko sergii/shutterstock.com
Question 13 Lightspruch/shutterstock.com
Question 14 LuYago/shutterstock.com



page 52